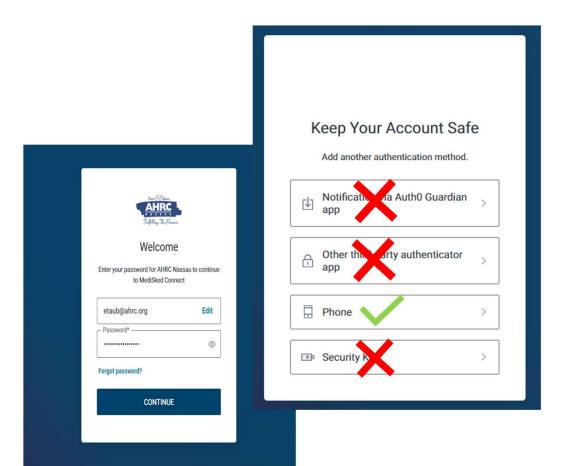
MEDISKED Multifactor Authentication (MFA)

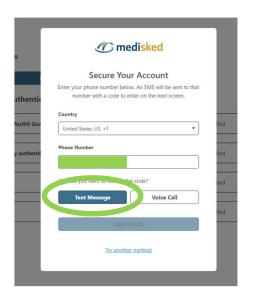


- During the Medisked login sequence the user will login as normal using their approved email address and password
- The user will then be prompted to choose an MFA option.
 Select the Phone option

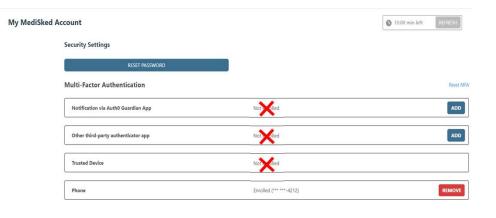
MEDISKED Multifactor Authentication (MFA)



- The user will choose the Phone option by clicking the associated blue "ADD" button
- The user will enter, and verify, their phone number as prompted







TURNING ON MFA in MEDISKED

 Upon the next login, the system will send a pin code via text to the phone number provided. The user will be prompted to enter the 6-digit code to complete the login

